Useful Tools: 2" Circle Craft Punch\* 2" Scallop Craft Punch\* Scissors Paper Trimmer Hole punch Tape or Adhesive

## Printable {Do-It-Yourself} Instructions

Materials: 8.5x11 Cardstock or Photopaper 8.5x11 Sticker Paper 8.5x11 Copy Paper

\*Craft punches can be found at any craft or scrapbooking store. We recommend the type with a hand lever.



Party Logo:

- Print on 8.5x11 cardstock or photopaper, copy paper or sticker paper (we use photo paper) -Trim along lines, for sqaure, or use 2" circle or scallop shaped craft punch

Party Flags:

- Print on 8.5x11 cardstock or photopaper, copy paper or sticker paper (we use photo paper)


-Trim to size

-Tape to toothpick or embellish on any other party items

## {Anders Ruff Custom Designs} www.andersruff.com

TERMS OF USE: You may use these files for PERSONAL USE ONLY. Mass production, file sharing and commercial use of these files are not allowed. You cannot resell this file or the finished product(s). All rights reserved. Please respect our work and exercise proper usage, thank you.




























TOUCHDOWN	TOUCHDOWN
TOUCHDOWN	TOUCHDOWN
TOUCHDOWN	TOUCHDOWN
TOUCHDOWN	TOUCHDOWN
TOUCHDOWN	
TOUCHDOWN	TOUCHDOWN
TOUCHDOWN	
TOUCHDOWN	TOUCHDOWN
TOUCHDOWN	TOUCHDOWN
TOUCHDOWN	TOUCHDOWN